Q U E E N S L A N D M U S E U M

Spark Lab SCIENCENTRE

Social Story for children

ACADEMIC PARTNER



QUEENSLAND MUSEUM



I will be visiting SparkLab at Queensland Museum.



SparkLab is a fun space where I can investigate and wonder about the world around me.

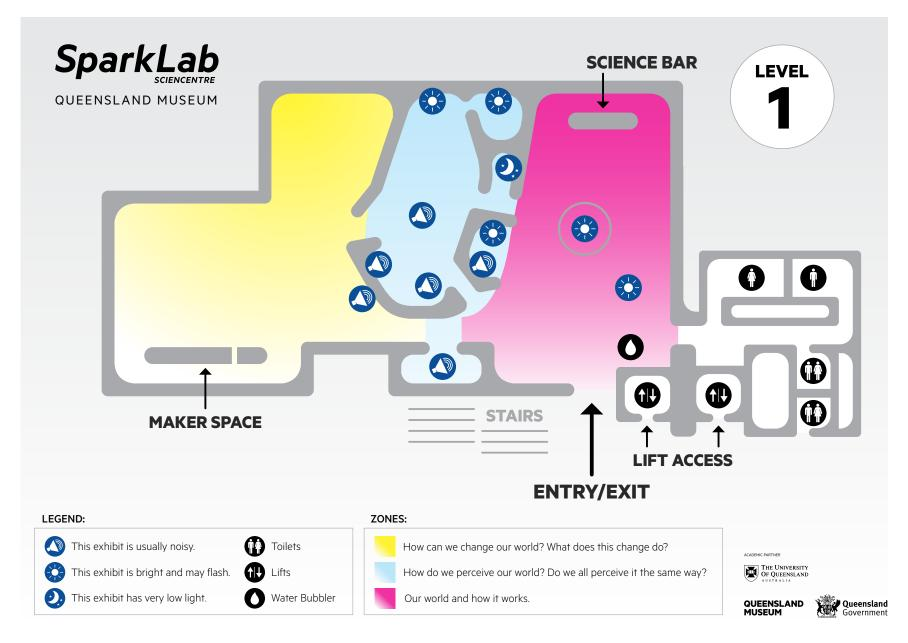













Here is a map of *SparkLab*. The **blue symbols** used in this map and throughout this social story help me to prepare for spaces that have loud sounds and bright or low lighting. I can bring my own items that will help me to feel comfortable such as: headphones, a hat, sunglasses, a fidget or a comfort toy.

Entering Queensland Museum



When I arrive at Queensland Museum I will enter through the main entrance. This is the main foyer. If there is a line I will need to wait my turn.







Entering SparkLab



Next, as I make my way to SparkLab I will see the large model dinosaurs from the window.





Entering *SparkLab*



When I arrive at SparkLab, I will see the big SparkLab sign.

The staff at SparkLab wear black t-shirts.

If there is a line I will need to wait my turn to buy or show my ticket.







Inside SparkLab



There will be lots of things to see and do. Inside SparkLab, I must stay with my adult.



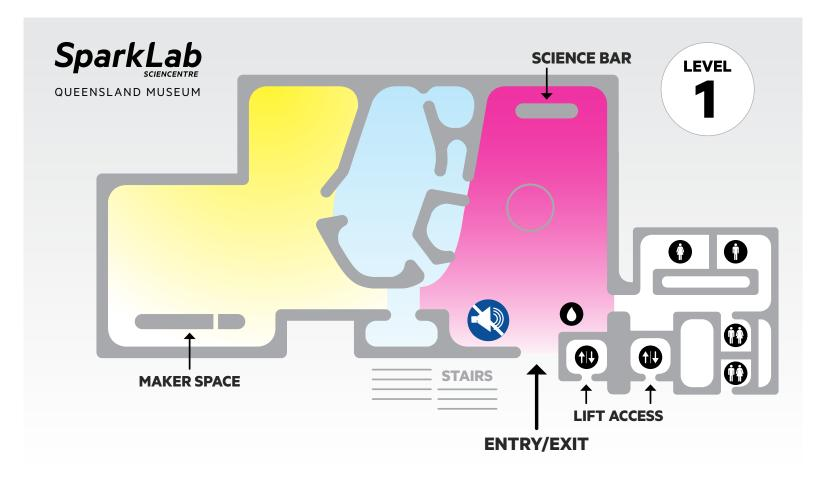








Quiet area nearby



If I need quiet time, or I feel worried or uncomfortable ...

I can use any of my items from home such as headphones, fidget toys or sunglasses to help me. I can also tell my adult that I don't like something or I want to go and sit in the seats near the entrance.





Taking turns





Some activities can get busy. I might need to wait in line for my turn or share activities with others.





There are three zones in *SparkLab*. The first zone is all about **our world and how it works**. There will be a big coloured ball hanging from the roof. We can change the pictures on the ball.







In this first zone there are lots of fun things to do!

Play with *Flowing mist*, make *Cloud rings*, roll balls around a well like planets orbiting two stars.

If I see something I don't like, I can go to the next fun activity.













The second zone is all about **how we see and hear our world**.

There are lots of sounds and colours in this zone. You may want to

wear your sunglasses, hat or your

headphones in this zone.







^{*} Frozen shadows has a bright camera flash that flashes every 20 seconds. Voice manipulation has a microphone and a special effects machine.







Dance and play with *Coloured shadows*, look at yourself in different types of mirrors, change the sound coming out of a speaker to create *Splashes of sound*.











The third and last zone is all about how we can change our world by building, making, moving something and solving challenges.

Make a *Gravity run* out of tubes and balls, build a *Giant arch*, connect up *circuits* and make lights glow and fans spin.













We can design and make something to test out at the Maker Space.









Thank you for visiting SparkLab we hope you enjoyed it!



Sensory friendly session

We welcome visitors to enjoy Sensory Friendly Sessions at Queensland Museum. We provide a supportive environment where visitors can spend quiet time, wander at your own pace as well as engage in conversations with museum staff.

Check our website for upcoming events qm.qld.gov.au

